Balanced fund with dividend stocks aiming for low volatility



Minimum Investment	None	
Fund Facts		
ISIN	LU0553164731	
WKN	A1C7Y8	
Bloomberg	DJEZDPE LX	
Reuters	LU0553164731.LUF	
Asset Class	Fund EUR Moderate Allocation - Global	
Minimum Equity	25%	
Partial Exemption of Income <sup>1</sup>	15%	
Investment Company <sup>2</sup>	DJE Investment S.A.	
Fund Management	DJE Kapital AG	
Type of Share	payout <sup>2</sup>	
Financial Year	01/01 - 31/12	
Launch Date	10/02/2011	
Fund Currency	EUR	
Fund Size (30/04/2024)	3.75 billion EUR	
TER p.a. (29/12/2023) <sup>2</sup>	1.69%	

This sub-fund/fund promotes ESG features in accordance with Article 8 of the Disclosure Regulation (EU Nr. 2019/2088).^3  $\,$ 

#### Ratings & Awards<sup>4</sup> (30/04/2024)

```
Morningstar Rating Overall<sup>5</sup>
```

Austrian Fund Award 2024

"Outstanding" in the category "Mixed Funds Global Balanced"

\*\*\*\*\*

Best Asset Manager 2023

Place 4 out of 381 funds in the category "Balanced" in the ranking of Wirtschaftswoche and MMD Mountain View Fund Awards 2023

Winner in the category "Mixed Funds Global Balanced"

1 | The fiscal treatment depends on the personal circumstances of the respective client and can be subject of change in the future.

2 | see also on (www.dje.de/DE\_en/fonds/fondswissen/glossar) 3 | see also on (www.dje.de/en-de/company/about-us/Investsustainably/)

4 | Awards and many years of experience do not guarantee investment success. Sources on homepage (https://www.dje.de/en-de/company/about-us/awards-ratinos/2023/)

#### Investment Strategy

DJE - Zins & Dividende is a multi-asset fund managed independently from any benchmark. The fund aims for absolute returns with the help of conservative drawdown management. On the equity side, the fund invests primarily in equities with above-average dividend yields. The investment objective is to invest across asset classes and generate regular income from fixed income instruments, supplemented by capital gains and dividends on the equity side. The selection criteria for companies are recurring dividend payments as well as investor-friendly corporate policies such as stock buybacks. While the focus is on dividend paying stocks, the fund may also invest in companies that do not currently pay a dividend. The fund's flexible investment approach allows it to adapt quickly to changing market conditions. To reduce volatility, at least 50% of the fund is invested in bonds. Equity exposure fluctuates between 25% and 50%. Currency risks can be hedged opportunistically.

#### Performance in % since inception (10/02/2011)

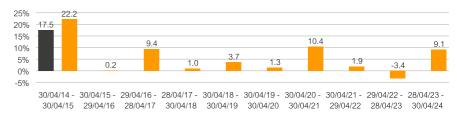




#### Rolling Performance over 10 Years in %

Fund (net) in consideration with the maximum issue surcharge of 4.00%

Fund (gross) DJE - Zins & Dividende PA (EUR)



#### Performance in %

	MTD	YTD	1 Yr	3 Yrs	5 Yrs	10 Yrs	SI
Fund	-1.30%	4.41%	9.14%	7.52%	20.30%	68.81%	91.98%
Fund p.a.	-	-	-	2.44%	3.76%	5.38%	5.06%

Source for all performance data: Anevis Solutions GmbH, own illustration. As at: 30/04/2024.

The Funds are actively managed by DJE and, where a benchmark index is indicated, without reference to it. The presented charts and tables concerning performance are based on our own calculations according to the gross performance (BVI) method<sup>2</sup> and illustrate past development. Past performance is not indicative for future returns. The BVI method takes into account all costs incurred at the fund level (e.g. management fees), the net performance and the issue fee. Additional individual costs may be incurred at the customer level (e.g. custodian fees, commission and other charges). Model calculation (net): an investor wishes to purchase shares for Euro 1,000. With a maximum issue surcharge of 4.00%, he has to spend a one-off amount of Euro 40.00 when making the purchase. In addition, there may be custodian costs that reduce performance. The custodian costs are decided by your bank's price list and service charges

Balanced fund with dividend stocks aiming for low volatility



#### Asset Allocation in % of Fund Volume

Bonds	50.29%
Stocks	48.82%
Cash	0.89%
	As at: 30/04/2024.

The asset allocation may differ marginally from 100% due to the addition of rounded figures.

#### Country allocation total portfolio (% NAV)

United States	43.26%
Germany	14.45%
France	4.72%
United Kingdom	4.28%
Cayman Islands	3.36%
	As at: 30/04/2024.

#### Average rating of the bonds in the portfolio: BBB+

As at: 30/04/2024. The figure refers to the bond portfolio including bond derivatives and cash.

#### Fund Prices per 30/04/2024

Bid	164.21 EUR
Offer	170.78 EUR

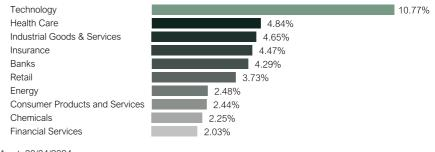
#### Fees<sup>1</sup>

Initial Charge	4.00%
Management Fee p.a.	1.50%
Custodian Fee p.a	0.06%

Performance Fee 10% of the [Hurdle: exceeding 4% p.a.] unit value performance, provided the unit value at the end of the settlement period is higher than the highest unit value at the end of the previous settlement periods of the last 5 years [High Water Mark Principle]. The settlement period begins on 1 January and ends on 31 December of a calendar year. Payment is made at the end of the accounting period. For further details, see the sales prospectus.

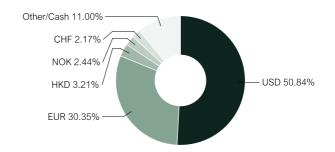
1 | See Key Information Document (PRIIPs KID) under https://www.dje.de/en-de/investmentfunds/productdetail/LU0553164731#downloads

## Top 10 Equity Sectors in % of Fund Volume



As at: 30/04/2024.

### **Currency Exposure (% NAV)**



Data: Anevis Solutions GmbH, own illustration. As at: 30/04/2024. Note: Cash position is included here because it is not assigned to any country or currency.

#### **Top Ten Holdings in % of Fund Volume**

Equity Portfolio		Bond Portfolio	
LINDE PLC	1.72%	MCDONALD'S CORP (2.625%)	2.49%
VISA INC-CLASS A SHARES	1.60%	MEX BONOS DESARR FIX RT	2.04%
TAIWAN SEMICONDUCTOR MANUFAC	1.57%	ANGLO AMERICAN CAPITAL (2.625%)	1.66%
HANNOVER RUECKVERSICHERU-REG	1.49%	NORWEGIAN GOVERNMENT (1.75%)	1.66%
ALPHABET INC-CL C	1.43%	NESTLE HOLDINGS INC (4.00%)	1.46%
JPMORGAN CHASE & CO	1.42%	US TREASURY (2.625%)	1.42%
META PLATFORMS INC-CLASS A	1.33%	NIKE INC (2.40%)	1.41%
AMAZON.COM INC	1.31%	FRAPORT AG (1.8750%)	1.41%
NOVO NORDISK A/S-B	1.27%	DEUTSCHE LUFTHANSA AG (3.00%)	1.33%
INDITEX	1.25%	META PLATFORMS INC (3.85%)	1.27%

As at: 30/04/2024. When buying a fund, one acquires shares in the said fund, which invests in securities such as shares and/or in bonds, but not the securities themselves.

#### **Risk Measures**<sup>1</sup>

Standard Deviation (2 years)	6.30%	Maximum Drawdown (1 year)	-3.06%
Value at Risk (99% / 20 days)	-3.92%	Sharpe Ratio (2 years)	0.19

As at: 30/04/2024.

#### Target Group

#### The Fund is Suitable for Investors

+ with a medium to long-term investment horizon

- + who wish to take advantage of opportunities in both the equity and bond segments
- + who seek flexibility in portfolio design

#### The Fund is not Suitable for Investors

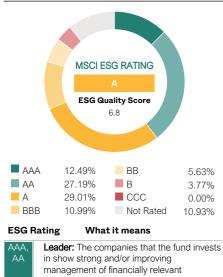
- with a short-term investment horizon
- who seek safe returns
- who are not prepared to accept increased volatility

Balanced fund with dividend stocks aiming for low volatility



#### **Evaluation by MSCI ESG Research**

-		
MSCI ESG Rating (AAA-CCC)		А
ESG Quality Score (0-10)		6.8
Environmental score (0-10)		6.4
Social score (0-10)		5.0
Governance score (0-10)		5.7
ESG Rating compared to Peer Group (100% = best value)		16.49%
Peer Group	Mixed Asset	EUR Bal - Global (776 Funds)
ESG Coverage		89.07%
Weighted Average Carbon Intensity (tCO <sub>2</sub> e / \$M sales)		155.73



#### environmental, social and governance issues. These companies may be more resilient to disruptions arising from ESG events. Average: The fund invests in companies that BBB show average management of ESG issues, BB or in a mix of companies with both aboveaverage and below-average ESG risk management. Laggard: The fund is exposed to companies that do not demonstrate adequate management of the ESG risks that they face, or show worsening management of these issues. These companies may be more vulnerable to disruptions arising from ESG events. Companies in the fund's portfolio that are not Not Rated yet rated by MSCI, but these are rated as part of our own analysis.

Source: MSCI ESG Research as at 30/04/2024 Information on the sustainability-relevant aspects of the funds can be found at www.dje.de/en-de/company/about-us/Investsustainably/ The objective of DJE - Zins & Dividende is to generate a steady return – even in volatile markets. On the fixed income side, the fund invests primarily in debt instruments from sovereign issuers and corporates with investment-grade ratings. On the equity side, the fund relies on the established DJE dividend strategy. We believe that dividends can make a strong contribution to performance over time due to the compound interest effect. Time-series analysis shows that only around half of the equity returns are due to capital gains. The other half is attributable to dividends. The fund aims for an above-average dividend yield relative to the broader market. However, the fund may also include stocks that do not currently pay a dividend. The asset allocation is flexible and is adjusted depending on market environment. To reduce volatility, at least 50% of the fund are invested in bonds. Equity exposure fluctuates between 25% and 50%. Currency risks can be hedged opportunistically.

#### **Flexible Asset Allocation**



Source: DJE Kapital AG. For illustrative purposes only.

## Opportunities

- + The portfolio is continuously adjusted to the changing market environments.
- Possible share price gains are complemented by interest income from international bonds and dividend distributions.
- The balanced fund aims for a steady positive performance with low volatility in all market environments.
- + Regular returns from interest and dividends can serve as a buffer in the event of stock market slumps.

#### Risks

- There is a currency risk for euro investors in securities not denominated in euros.
- The value of an investment may rise or fall and investors may not get back the amount invested.
- The income from interest and dividends is not guaranteed.
- Bonds are subject to price risks if interest rates rise, as well as country risks and the creditworthiness and liquidity risks of their issuers.
- Share prices can fluctuate relatively strongly due to market, currency and individual value factors.

Balanced fund with dividend stocks aiming for low volatility



#### Fund Manager

#### Dr. Jan Ehrhardt

Responsible Since 10/02/2011

Dr Jan Ehrhardt is Deputy CEO of DJE with responsibility for Research & Portfolio Management and Wealth Management. As a fund manager, he is also responsible for DJE's dividend strategies. The business economist graduated with a PhD from the University of Wuerzburg.



Stefan Breintner Responsible Since 01/07/2019

Stefan Breintner is Head of Research & Portfolio Management and, as an analyst, is responsible for the basic materials, chemicals, energy and construction & materials sectors. Since 2019, he has also been cofund manager of DJE's dividend strategies. The business economist has been with DJE since 2005.

#### **DJE Kapital AG**

DJE Kapital AG is part of the DJE Group, can draw on around 50 years of experience in asset management and is today one of the leading bank-independent financial service providers in German-speaking Europe. Our investment strategy, both in equities and bonds, is based on the FMM method developed in-house: a systematic analysis which takes three views on securities and the financial markets – fundamental, monetary and market-technical. DJE follows sustainability criteria when selecting securities, takes into account selected sustainable development goals, avoids or reduces adverse sustainability impacts and is a signatory to the United Nations "Principles for Responsible Investment".

### Signatory of:



Contact

DJE Investment S.A. +352 2692522-0 info@dje.lu www.dje.lu DJE Kapital AG +49 89 790453-0 info@dje.de www.dje.de

5 | Morningstar, Inc. All Rights Reserved. The information contained herein: (1) is proprietary to Morningstar and/or its content providers; (2) may not be copied or distributed; and (3) is not warranted to be accurate, complete or timely. Neither Morningstar nor its content providers are responsible for any damages or losses arising from any use of this information. Past performance is no guarantee of future results.

#### Monthly Commentary

After a strong first quarter, the international stock markets largely went into reverse in April. The stock markets were primarily burdened by the development of US inflation. In March, the inflation rate rose to 3.5% (February: 3.1%) compared to the same month in the previous year. The US economy grew by 1.6% in the first guarter compared to the previous guarter - weaker than expected, but significantly stronger than the eurozone, whose economy grew by 0.3% and was thus able to avoid a technical recession. As a result, expectations for interest rate cuts in the US declined even further and largely changed to the view that the US key interest rate plateau would remain at the current level of 5.25 to 5.50% for the time being. For the eurozone, however, the markets continue to expect a rate cut in June. The markets were also kept on tenterhooks by Iran's attack on Israel and the Israeli response, which caused the VIX volatility index to spike to its highest level of the year and briefly drove up the oil price. As the equity markets corrected, risk premiums for corporate bonds and US high-yield bonds widened on the bond markets and interest rates for high-quality government bonds rose. The DJE - Zins & Dividende fell by -1.30% in this market environment. On the global equity market, only four sectors were able to escape the negative trend and end the month with a positive result: Basic Materials, Utilities, Energy and Food & Beverages. The weakest results came from the property, media, telecommunications and consumer goods & services sectors. The fund benefited in particular from its exposure to the energy, utilities and healthcare sectors. On the one hand, the oil price, which has risen in the meantime, and, on the other, well-performing obesity products from selected pharmaceutical companies contributed to this. Performance was weighed down primarily by the consumer goods & services, financial services and technology sectors. The latter suffered from the rising interest rate environment. The fund management increased the weighting of the energy and financial institutions sectors, among others, and reduced the industrials and technology sectors, where some gains were realised. As a result, the fund's equity allocation fell moderately from 49.36% to 48.82%. On the bond side, the broad rise in yields weighed on the fund's performance. One exception was European high-yield bonds, which benefited from the intact expectations of interest rate cuts in Europe. The fund management reduced its exposure to short-dated US government bonds in favour of longer-dated corporate bonds from the technology and mining sectors. As a result of the adjustments, the modified duration of the bond portfolio (including cash and derivatives) fell from 3.38% to 3.31%. At 50.29%, the bond ratio remained almost unchanged compared to the previous month (49.65%). Liquidity totalled 0.89% at the end of the month. The currency hedge of the US dollar against the euro was cancelled, but the partial hedge of the Hong Kong dollar against the US dollar was retained.

#### Legal Information

This is a marketing advertisement. Please read the prospectus of the relevant fund and the key information document (PRIIPs KID) before making a final investment decision. This also contains detailed informations on opportunities and risks. These documents can be obtained free of charge in German at www.dje.de under the relevant fund. A summary of investor rights can be accessed in German free of charge in electronic form on the website at www.dje.de/summary-of-investor-rights. The Funds described in this Marketing Announcement may have been notified for distribution in different EU Member States. Investors should note that the relevant management company may decide to discontinue the arrangements it has made for the distribution of the units of your funds in accordance with Directive 2009/65/EC and Article 32a of Directive 2011/61/EU. All information published here is for your information only, is subject to change and does not constitute investment advice or any other recommendation. The sole binding basis for the acquisition of the relevant fund is the above-mentioned documents in conjunction with the associated annual report and/or the semi-annual report. The statements contained in this document reflect the current assessment of DJE Kapital AG. The opinions expressed may change at any time without prior notice. All information in this overview has been provided with due care in accordance with the state of knowledge at the time of preparation. However, no guarantee or liability can be assumed for the correctness and completeness.